

The Parents' Guide to Logging on to Google and Gmail Access

What is Gmail?

Gmail is your child's personal Santa Ana Unified email address through their school Google account. Gmail will be how they can accept an invitation so we can meet up in a Google Hangout which is a conference call with other students from our class.

Google

Your child was provided with a google email address and password that is unique to them.

Their google email address is: Their ID#@sausdlearns.net Their password is their 8 digit birthdate



Click on the <u>Google</u> <u>Chrome</u>browser icon.



Type <u>www.google.com</u> into your web address bar.

				-0	x
ligairt C	Click on Sign in.	会 自 P Math WS	💟 🕂 5 🔀 NC Ma	n 🕜 🕜	III »
L	on an origin in.	Smail Ima	iges	Sign in	

3)

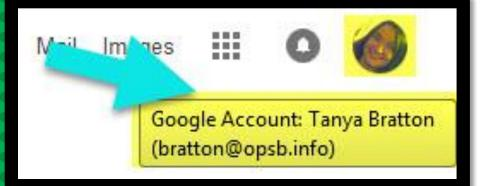
Click on <u>SIGN IN</u> in the upper right hand corner of the browser window.

Google	
Hi Tanya bratton@opsb.info	~
Enter your password	
Forgot password?	NEXT
Click on Next	

Type in your child's Google Email address & click "next."

Hi Tanya bratton@opsb.info	~
Enter your password	
Forgot password?	NEXT
Click on Next	

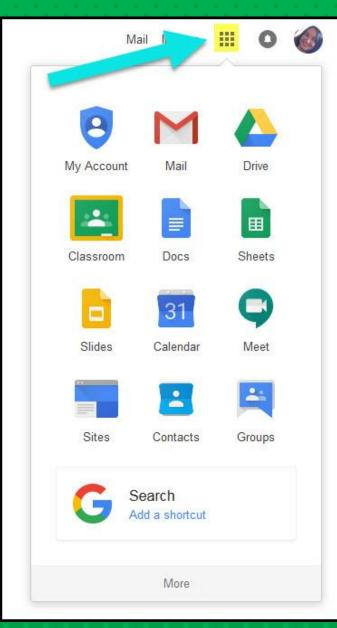





NOH YOU'LL SEE that you are signed in to your Google Apps for Education account!



Click on the 9 squares (Waffle/Rubik's Cube) icon in the top right hand corner to see the Google Suite of Products!

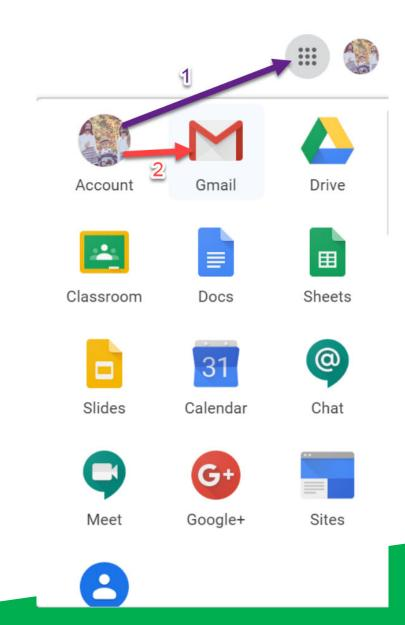




Gmail Access



Click on the waffle button and then the GMAIL icon.



Navigating Gmail



There should be an invitation from me in their list of emails.

Navigating Gmail

Have students accept the invitation from me.

- At the specified time, have students log onto their Gmail account.
- Click on the invitation, then click on the link below Join Hangouts Meet.
- Your device will ask for permission to use the microphone and camera which you should allow.
- When ready you will click the green Join Now button
- We will be able to have a group conference call on our computers or devices.

